



SVACFT_ALLE

09.12.2016

Tactile membrane pushbutton made of stainless steel V4A



General Data	
Type reference	S(VA)(SW)CFT(L)(X)(F)(P)(_)(YYYY)
Description	Single membrane pushbutton with integrated contact block, with Faston or PCB-mount terminals
Approvals	CE, cURus, DGUV_Test, DNV, ENEC10, VDE, UKCA
Contact type	1 inverter
Degree of protection	IP66 / IP67 / IP69K
Operation travel	1.8 mm
Connection type	Faston terminals 2.8 x 0.8 mm / PCB-mount terminals
Max. storage temperature	-40°C 80°C
A4 15 1 1	
Max. operating temperature	-25°C 70°C
Max. operating temperature Mechanical life	-25°C 70°C 1 million switching cycles (20°C)
Mechanical life	1 million switching cycles (20°C)
Mechanical life Electrical life (rated load)	1 million switching cycles (20°C) 1 million switching cycles at rated load
Mechanical life Electrical life (rated load) Contact resistance NO	 million switching cycles (20°C) million switching cycles at rated load 50 mOhm (new state)

Tec	hnical	Data -	Lamp	
	1.			

Lamp socket	none, with integrated 3 mm LED white
Max. lamp voltage	30 V AC/DC
Max. lamp output	14 mA (at 24 V DC)
Definition	X1anode, X2cathode

Additional data

Mounting aperture	22.3 mm
Tightening torque (mounting nut)	1.5 1.9 Nm
Mounting position	any
Standards	EN 61058-1

Georg Schlegel GmbH & Co. KG Kapellenweg 4 88525 Dürmentingen / Germany ↓ +49 (0)7371 / 502-0
 ↓ +49 (0)7371 / 502 49
 @ info@schlegel.biz
 www.schlegel.biz







Electrical features

Rated voltage

20 mV ... 48 V AC/DC

Rated current

0.01 mA ... 100 mA

Note

Kind of contact 1W=1 inverter

SVACFT(L)(X)(F)(P)(_)(YYYY) ()...optional

- (VA) = stainless steel front ring
- (SW) = plastic front ring, black
- (L) = illumination option (X) = colour membrane ring, standard=black (W=white, R=red, Y=yellow,G=green, B=blue)
- (F) = with Faston terminals 2.8x0.8 mm
- (P) =with PCB-mount terminals
- (YYYY) = labelling variants

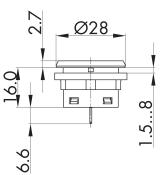
Use in hygienic areas: variant with stainless steel front ring (VA) - permanent in the range of -25°C to +40°C, for a short time up to +70°C

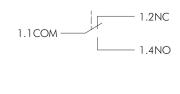
Data acc. to UL508

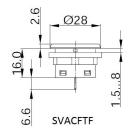
Rating

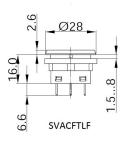
20mV...48 V AC/DC, 0.01mA...100 mA , max. 250 mW

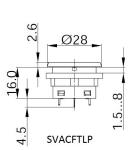


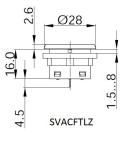


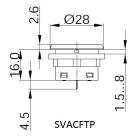










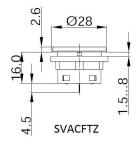


Georg Schlegel GmbH & Co. KG Kapellenweg 4 88525 Dürmentingen / Germany +49 (0)7371 / 502-0
 +49 (0)7371 / 502 49
 @ info@schlegel.biz
 www.schlegel.biz









Georg Schlegel GmbH & Co. KG Kapellenweg 4 88525 Dürmentingen / Germany +49 (0)7371 / 502-0
 →49 (0)7371 / 502 49
 @ info@schlegel.biz
 www.schlegel.biz

